

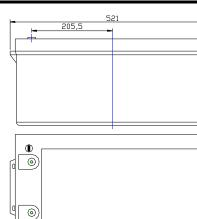
#### **Specifications**

No	minal Voltage	12V		
Rated Capacity (20 hour rate)		260AH		
	Total Height (with terminals)	224mm(8.82inches)		
Dimension	Height	220mm(8.66inches)		
	Length	521mm(20.51inches)		
	Width	269mm(10.59inches)		
Weight		Approx.78.2kg (172.40Ibs)		

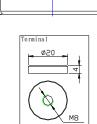
#### **Characteristics**

Com	acity	20 hour rate	260AH				
-	·	10 hour rate	234AH				
77℉(25℃)		5 hour rate	214AH				
Internal l	Resistance	Full charged	ll charged 77°F(25°C)				
Capacity affected by Temperature (20 hour rate)		104°F(40°C)	102%				
		77°F(25°C)	100%				
		32F(0°C)	85%				
		5°F(-15°C)	65%				
Standard	Terminal	M8					
Self-Discharge		Capacity aft	91%				
		Capacity aft	82%				
77°F°(	77℉(25℃)		Capacity after 12 month storage				
	ischarge 7℃(25℃)	2600A (5s)					
]	Reserve Capac	ity	@ 25Amps	530Min			
(Minute	es to 10.5V at 8	80°F(27°C)	@ 75Amps	130Min			
Charging (Constant Voltage)	Cycle	Initial Charging Current 65A Or Small 14.5V~14.9V/77F(25°C)					
	Float	13.6V~13.8V/77°F(25°C)					

# AGM Technology VRLA Battery



۲



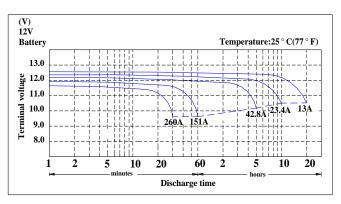
269

129

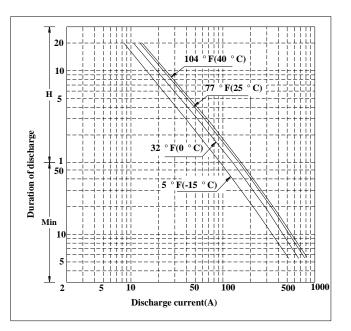
₩

224 220 ₩

### Discharge characteristics 77°F (25°C)



#### Duration of discharge vs. Discharge current



## Constant Current Discharge Rating Amperes @ 77 °F(25°C)

Cut off voltage V/cell	30M	45M	1H	2Н	3Н	5H	8H	10H	12H	<b>20H</b>	24H
1.75V	233	172	147.8	78.3	58.9	41.3	28.3	23.40	19.93	13.00	10.88

#### FULLRIVER

DC BATTERIES

This information is generally descriptive only and is not intended to make or imply any representation, guarantee or warranty with respect to any cells and batteries. Cell and battery designs/specification are subject to modification without notice. Contact Fullriver for the latest information.